# SG50 Ultra Low Power Solar LoRaWAN® Gateway





SG50 is an energy-efficient solar LoRaWAN® gateway designed for outdoor environments with limited power availability and ample solar energy resources. With built-in batteries and accessorial solar panel, SG50 can work independently in various scenarios especially the place with hard access to power resource.

Besides the high adaptability, SG50 is highly compatible with mainstream network servers and support remote management via remote network servers which provides both convenience and secured management.

Benefiting from its robust structural design and high IP67 protection rate, SG50 can work smoothly in harsh environments. It is specifically tailored for applications such as oil and gas, mining, forestry, and remote industries where power consumption must be carefully managed.

### Features

- > Fast deployment with the all-in-one design and standard accessories
- > Built-in rechargeable batteries & accessorial solar panel for wireless usage
- Support cellular for backhaul network enabling independent networking
- > Equip with high-efficient power management design prolonging its battery life up to 4 days
- > Compatible with remote management system for simple deployment even in remote regions
- ▶ IP67 enclosure and robust structural design promote its strength and working lifespan
- Equip with SX1302 chip, handling a higher amount of traffic with lower consumption

- > Support 8 channels for more than 2000 end-nodes connections
- > Equip with GPS for simple remote management and deployment

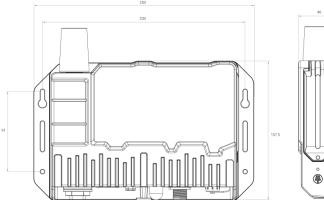
# **♦** Specifications

Hardware System			
CPU	Dual-core 240MHz, 32-bit Xtensa® LX7		
Memory	8 MB PSRAM		
Flash	16 MB		
LoRaWAN®			
Antenna Connector	$1 \times 50 \Omega$ N-Female External Connector		
Channel	8 (Half-duplex)		
Frequency Band	CN470/IN865/EU868/RU864/US915/AU915/KR920/AS923-1&2&3&4		
Sensitivity	-140 dBm Sensitivity @292bps		
Output Power	27 dBm Max		
Protocol	V1.0 Class A/Class B/Class C and V1.0.2 Class A/Class B/Class C		
LBT <sup>1</sup>	Support		
Cellular Interface			
Network	4G LTE (CAT 1)/GSM		
Antenna	1 × External Antenna (Share with GPS)		
	L08GL (Global except North America):		
	LTE-FDD: B1/2/3/4/5/7/8/12/13/17/18/19/20/25/26/28/66		
Callular Rand	LTE-TDD: B34/38/39/40/41;		
Cellular Band	GSM: B2/3/5/8		
	L09NA (North America):		
	LTE-FDD: B2/4/5/12/13/66		
SIM Slot	1 (Nano SIM-4FF)		
Wi-Fi Interface			
Antenna	1 × External Antenna		
Standards	IEEE 802.11b/g/n, 2.4 GHz		
Mode	AP Mode (Device Configuration Only)		
GNSS			
Technology	GPS		
Antenna	1 × External Antenna (Share with Cellular)		
Others			

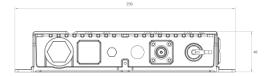
Button	1 × Reset/Wi-Fi Button			
Console Port	1 × USB 2.0 (Type-C) for Power Supply and Console			
LED Indicators	1 × SYSTEM, 1 × LTE, 1 × Wi-Fi			
Built-in	Watchdog, Timer			
Power Supply and Consumption				
Power Supply	1. Solar Power or DC Power (12~24VDC) via M12 Connector			
	2. 3.6V, 25000mAh Backup Batteries			
	3. 5V, 2A by Type-C Port			
Battery Life <sup>2</sup>	Up to 4 Days Without Sunlight (100 Nodes Connection with 10 min			
	Report Interval)			
Power Consumption	Typical 0.8W			
Physical Characteristics				
Ingress Protection	IP67			
Housing & Color	Metal Cast Aluminum, White			
Weight	1.275 kg (Without Batteries), 1.755 kg (With Batteries)			
Dimension	250 × 157.5 × 46mm (9.84 x 6.20 x 1.81 in)			
Installation	Wall or Pole Mounting			
Environmental				
Operating Temperature	-30°C to +70°C (-22°F to +158°F)			
Charging Temperature	-20°C to +50°C (-4°F to +122°F)			
Storage Temperature	-40°C to +85°C (-40°F to +185°F)			
Relative Humidity	0% to 95% (Non-condensing) at 25°C/77°F			

 $<sup>^{1}\</sup>mbox{AU915}$  and US915 do not support LBT.

# Dimensions(mm)

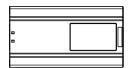






 $<sup>^{\</sup>rm 2}$  Tested under laboratory conditions and for guideline purposes only.

## Accessories









1 × SIM Card Ejector Tool 1 × LoRaWAN® Antenna



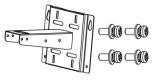
1 × Antenna Coaxial Cable (1m)



1 × Antenna U-strap Kit



1 × Antenna U-bolt Kit



1 × Mounting **Bracket Kit** 



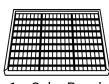
4 × Mounting Screws



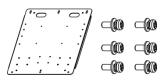
2 × Hose Clamps



4 × Wall Mounting Kits



1 × Solar Panel (With M12 Power Cable)



1 × Solar Panel **Bracket Kit** 

### \*Note:

- 1. Contact us if you need any other special accessories or customized accessories.
- 2. Optional solar panel specifications:

Model	SP1530 (Default)	SP1545 (Optional)		
Electrical Characteristics				
Open-Circuit Voltage	17 V (± 0.3 V)			
Rated Voltage	15 V (± 0.3 V)			
Rated Current	2 A (± 5%)	3 A (± 5%)		
Maximum Power	30 W (± 5%)	45 W (± 5%)		
Minimal Power	28.5 W (± 5%)	43 W (± 5%)		
Physical Characteristics				
Cell Type	Monocrystalline Silicon			
Operating Temperature	-20°C~80°C			
Weight	1.645kg	2.305kg		
Dimension	533 × 303 × 17 mm	570 × 380 × 17 mm		